## BACKGROUND

Delayed reward discounting (DRD) measures preferences for smaller-immediate vs. larger-delayed rewards. Steeper DRD is an index of impulsivity, with a recent systematic review indicating steeper DRD consistently predicts smoking relapse (Syan et al. 2021).

Neuroimaging studies have characterized the neural correlates of DRD in a range of addiction samples, including cigarette smokers (MacKillop et al. 2012). Less is known about how the neural correlates of DRD relate to smoking cessation. Studying these processes may reveal novel mechanisms and improve prediction of relapse.

**Purpose of this study:** This study used a functional MRI (fMRI) DRD task to investigate behavioral and neural correlates of relapse in adult smokers following a 9-week cessation protocol.

# METHODS

### **Participants**

- 41 smokers (32% female, M age = 40.5, M cigarettes/day = 22.2, M FTND = 4.9) who were motivated to quit ( $\geq 5$ on a 10-point scale)
- Exclusions: Smoking cessation treatment in past 90 days; major medical or psychiatric disorder; >6 alcoholic drinks/day; >weekly cannabis use or >monthly other drug use; MRI contraindications; estimated IQ <70

## **Behavioral Task and fMRI Scanning**

- Monetary DRD fMRI paradigm (Figure 1) (Amlung et al. 2012)
- 120 DRD trials coded by choice difficulty (i.e., hard vs. Ο easy choices based on proximity to indifference points)
- DRD rate quantified using area under the curve (AUC)
- 1.5-hour fMRI scan in a GE 3-Tesla MRI scanner including 0 3 runs of DRD task, anatomical scan, resting state, and other neurocognitive tasks
- fMRI data analyzed using disjunction (OR) mask approach and Group (2) x Choice Type (3) mixed ANOVAs

## **Smoking Cessation Protocol**

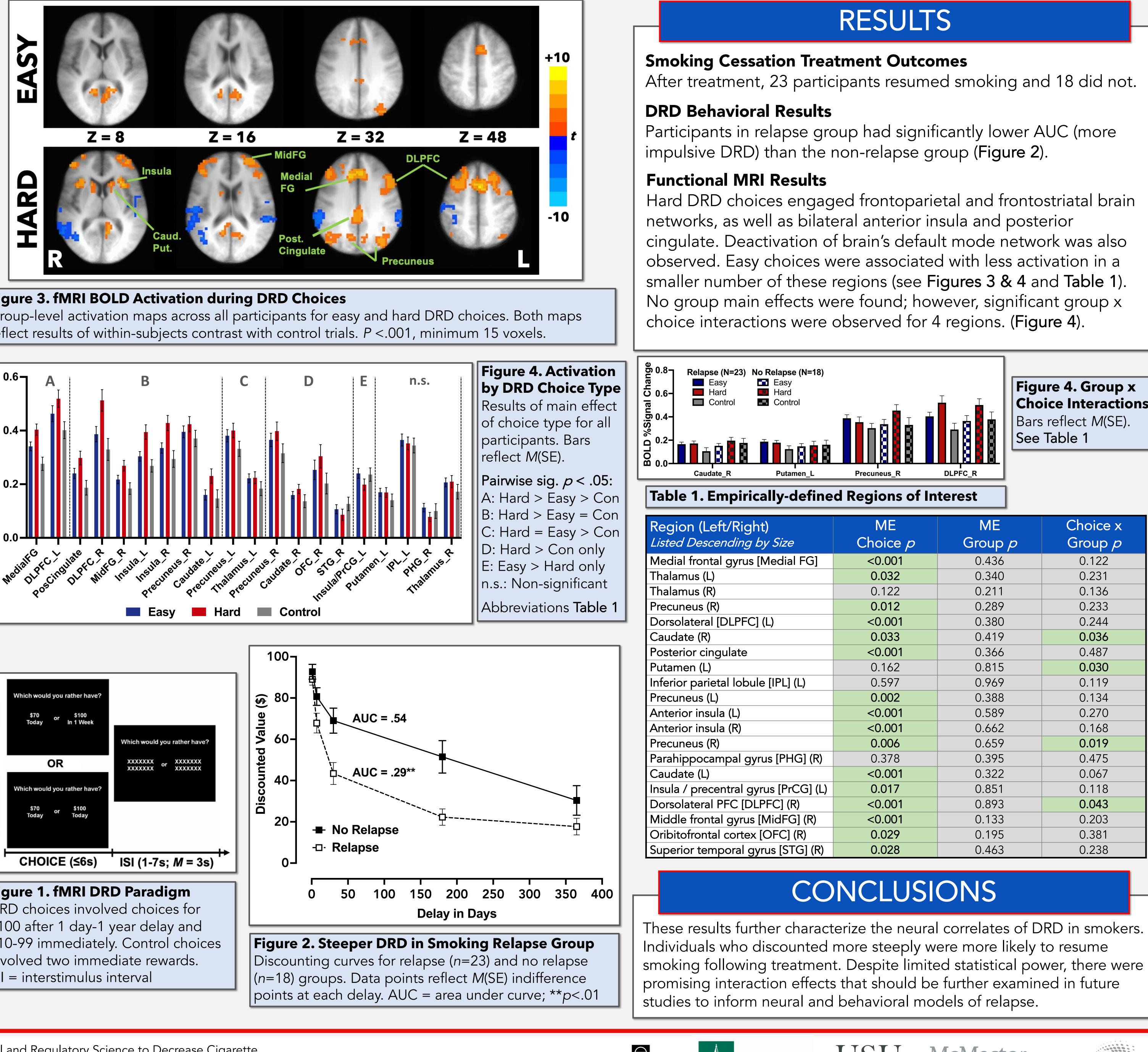
- Following the fMRI scan, participants completed a free 9-week smoking cessation protocol combining nicotine replacement therapy and weekly counseling
- Smoking relapse defined as self-reported smoking (≥1) cigarette/day for 1 week), expired CO >10ppm, or dropping out of the treatment protocol

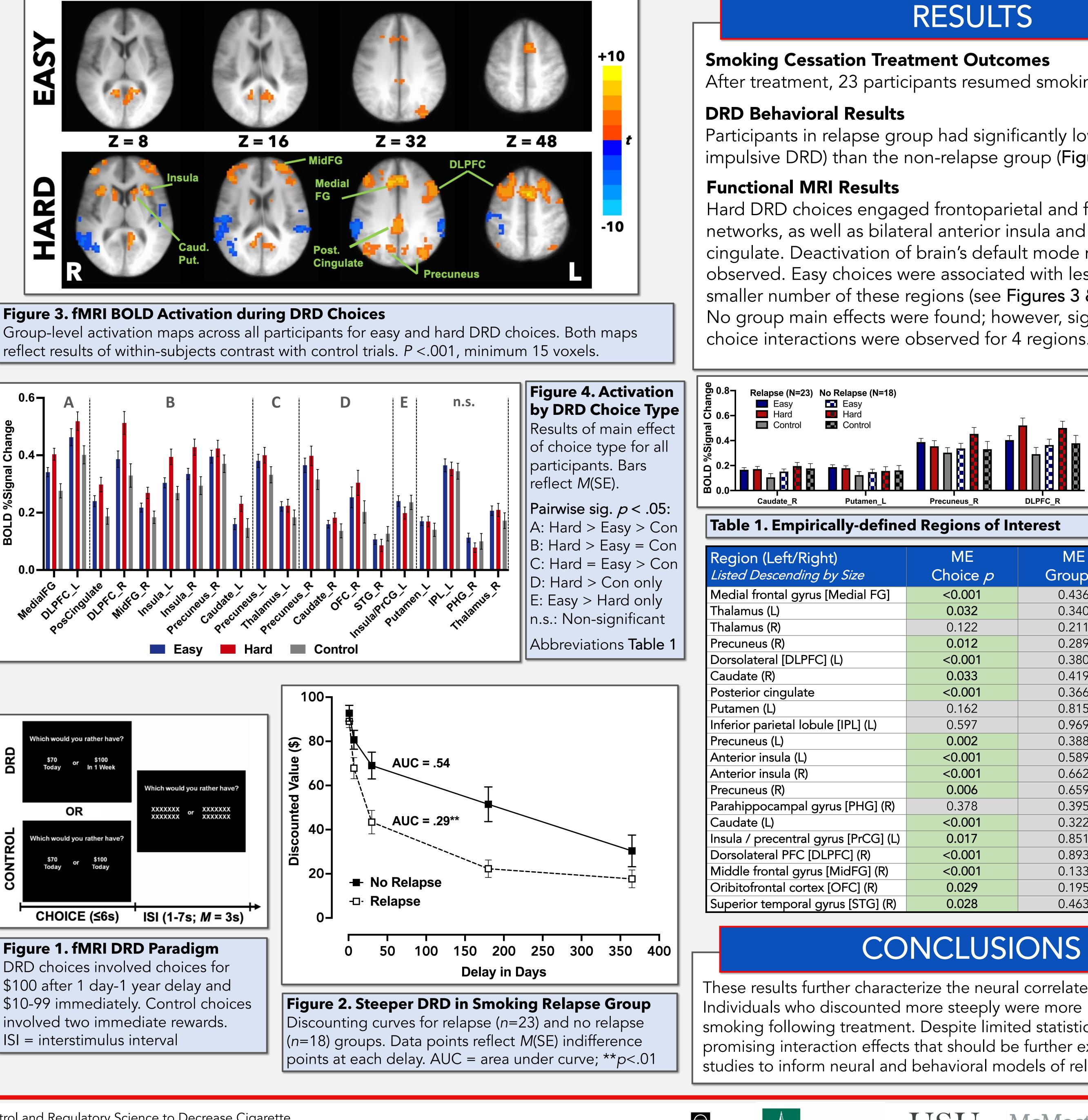
Contact Info: mamlung@ku.edu Twitter: @MAmlung

Poster presented at 9<sup>th</sup> Annual Conference Innovations in Tobacco Control and Regulatory Science to Decrease Cigarette Smoking, Vermont Center on Behavior & Health (October 7-8, 2021). This research was supported by grants from NIDA (R21DA031269) and NIAAA (R01AA025911; R01AA027255), and funding from the Cofrin Logan Center for Addiction Research and Treatment, and the Peter Boris Centre for Addictions Research.

# Investigating Delayed Reward Discounting and its Neural Correlates as Predictors of Smoking Cessation Outcomes

Michael Amlung<sup>1,2</sup>; Tegan Hargreaves<sup>2</sup>, Carly McIntyre-Wood<sup>2</sup>, Joshua Gray<sup>3</sup>, Max Owens<sup>4</sup>, James MacKillop<sup>2</sup>, Lawrence Sweet<sup>5</sup> 1. Cofrin Logan Center for Addictions Research, University of Kansas; 2. Peter Boris Centre for Addictions Research, McMaster University; 3. Medical and Clinical Psychology, Uniformed Services University of the Health Sciences; 4. Department of Psychiatry, University of Vermont; 5. Department of Psychology, University of Georgia;





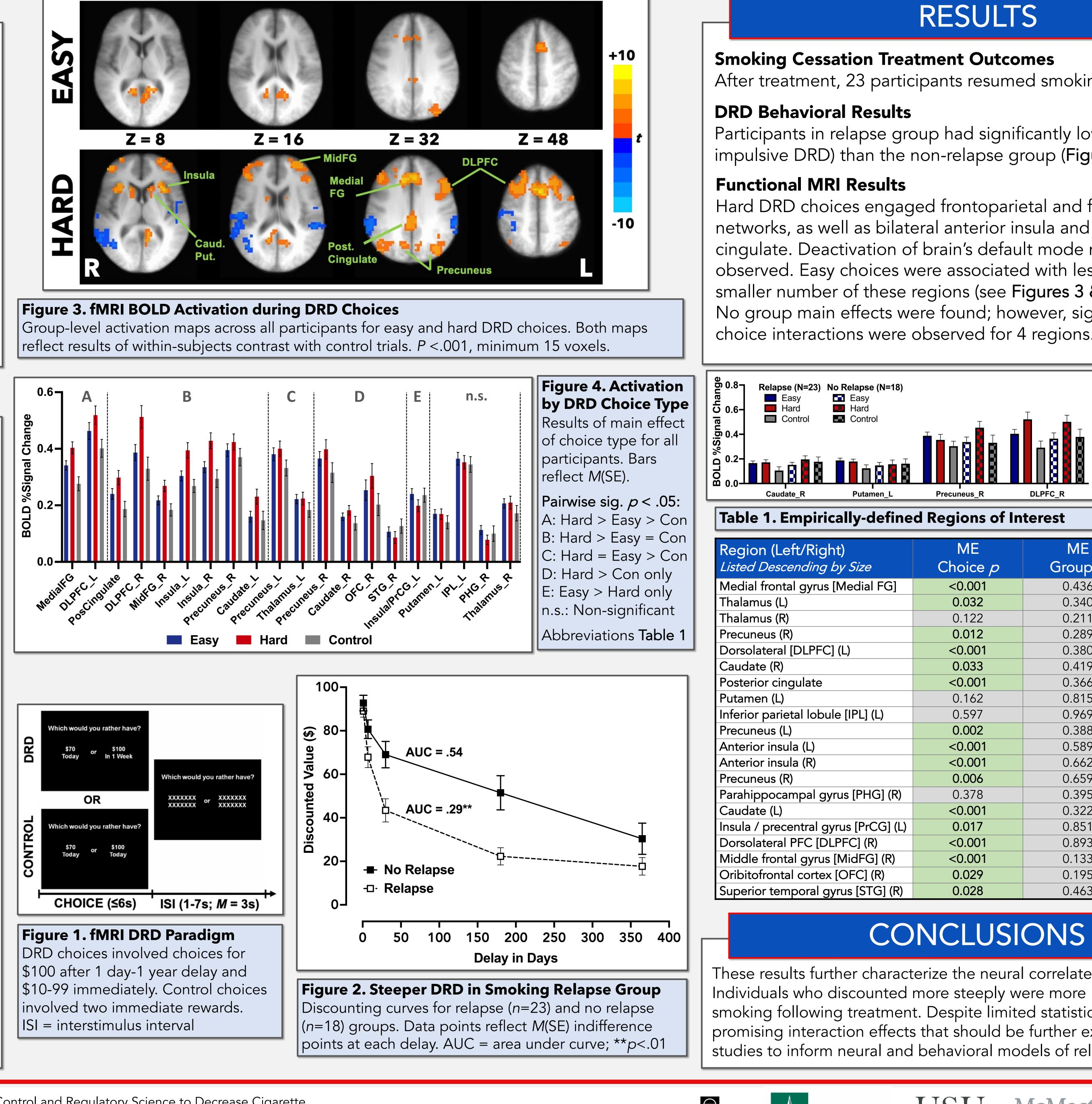






Figure 4. Group x **Choice Interactions** Bars reflect M(SE). See Table 1

	ME	ME	Choice x
	Choice <i>p</i>	Group <i>p</i>	Group <i>p</i>
FG]	<0.001	0.436	0.122
	0.032	0.340	0.231
	0.122	0.211	0.136
	0.012	0.289	0.233
	<0.001	0.380	0.244
	0.033	0.419	0.036
	<0.001	0.366	0.487
	0.162	0.815	0.030
[L)	0.597	0.969	0.119
	0.002	0.388	0.134
	<0.001	0.589	0.270
	<0.001	0.662	0.168
	0.006	0.659	0.019
G] (R)	0.378	0.395	0.475
	<0.001	0.322	0.067
CG] (L)	0.017	0.851	0.118
<b>)</b>	<0.001	0.893	0.043
] (R)	<0.001	0.133	0.203
<b>R)</b>	0.029	0.195	0.381
G] (R)	0.028	0.463	0.238



The Universit



